

ISSN: 2587-2680 e-ISSN: 2587-246X

Publisher: Sivas Cumhuriyet University

Production Cross-section and Reaction Yield of ⁸²Sr for ⁸²Sr/⁸²Rb Generator

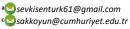
Şevki Şentürk 1,a,*, Tuncay Bayram 1,b, Serkan Akkoyun 2,c

¹Department of Physics, Faculty of Science, Karadeniz Technical University, Trabzon, Türkiye. ²Department of Physics, Faculty of Science, Sivas Cumhuriyet University, Sivas, Türkiye.

*Corresponding author	
Research Article	ABSTRACT
History Received: 11/02/2022 Accepted: 10/10/2022	There are many radioisotopes used for diagnostic and therapeutic purposes in nuclear medicine. One of the radioisotopes used for diagnostic purposes is ⁸² Rb. It is used in positron emission tomography (PET) as to be positron emitter and commonly obtained from ⁸² Sr/ ⁸² Rb generator. In this study, we have investigated some possible production mechanisms of ⁸² Sr by regarding ⁸² Sr/ ⁸² Rb generator. ^{85,87} Rb(p,xn) ⁸² Sr and ^{80,82,83,84,86} Kr(³ He,xn) ⁸² Sr reaction channels have been investigated using the Constant Temparature Fermi Gas
Copyright	Model (CTFGM), Back Shifted Fermi Gas Model (BSFGM), and Generalised Superfluid Model (GSM) models within the framework of TALYS 1.9 nuclear reaction code. It has been seen that the production cross-sections, reaction yields and total activation values calculated up to 60 MeV beam energy value are in agreement with the available data in the literature.

Keywords: Production cross-section, Reaction yield, Strontium-82.

©2022 Faculty of Science, Sivas Cumhuriyet University



(Dhttps://orcid.org/0000-0002-8996-3385)

https://orcid.org/0000-0001-8355-1307

bSt.bayram@ymail.com

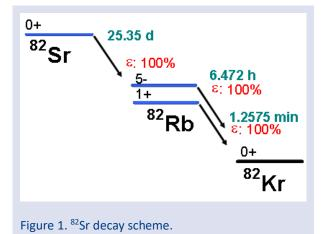
https://orcid.org/0000-0003-3704-0818

Introduction

Today, radioisotopes are commonly used in the diagnosis and treatment of many diseases in nuclear medicine. While gamma or positron emitting radioisotopes are preferred for diagnostic use (99mTc, 18F), beta emitter radioisotopes are preferred for therapeutic use (⁶⁷Cu, ¹⁸⁸Re, ⁹⁰Y, ¹³¹I) [1]. Studies on these commonly used radioisotopes and potential radiosiotopes are still ongoing [2]. One of the commonly used radioisotopes in nuclear medicine is ⁸²Rb radioisotope, which is obtained from ⁸²Sr/⁸²Rb generator. ⁸²Sr has a half-life of approximately 25.55 days. It transforms into the short half-life (76.38 s) radioisotope ⁸²Rb by 100% EC [3] as shown in Figure 1. ⁸²Rb is used in Positron Emission Tomography (PET) applications in nuclear medicine. ⁸²Rb is obtained from the decay its parent, ⁸²Sr, which is commercially avaible as ⁸²Sr/⁸²Rb generator system [4]. Radionuclide generators are a convenient method for in situ radioisotope production and provide an alternative to cyclotrons for rapid and regular production of short halflife radionuclides for clinical use [5,6].

In the process from past to present, many studies have been carried out on the production of ⁸²Sr by different nuclear reaction channels. For example, one of the proton bombardment studies, such as the ⁸⁵Rb(p,4n)⁸²Sr reaction [7,8], has been done by Kastleiner et al. in 2001. In the experimental study using the stacked foil technique, the margin of error has been calculated as 13-26% and best reaction cross section value obtained has been determined as 195 mb at 45 MeV [9]. Another study has been conducted by Buthelezi et al. in 2006 [10] for the ^{nat}Rb(p,xn)⁸²Sr [10,11] reaction. In the experimental study, Rb target nuclei has been bombarded with proton and

cross section measuruments has been taken in the energy range of 1-100 MeV and compared with the theoretical values obtained with the help of ALICE nuclear reaction program for the same reaction values. Maximum cross section value obtained has been determined as 148 mb at 67,37 MeV. In 2019, Zagryadskii et al., in their experimental study using a different reaction channel (^{82,83,84}Kr(³He,xn)⁸²Sr), bombarded ^{82,83,84}Kr target with ³He, and cross section measurements has been made in the energy range of 20-75 MeV. Determiden the best values obtained as 193, 173 and 110 mb at 33, 45 and 64 MeV, respectively [12]. Apart from these, many different studies are avaible in the literature for the production of ⁸²Sr ^{nat}Rb(d,xn)⁸²Sr radioisotope; [13], and nat,80,82,83 Kr(α ,xn)⁸²Sr [14]. In this study, we have investigated some possible production mechanisms of ⁸²Sr by regarding ⁸²Sr/⁸²Rb generator. In this study, it is aimed to examine the nuclear reaction channels at low energy values and to provide preliminary data for the experimental studies to be made for the radioisotope production of the optimal values obtained. In this context, ^{85,87}Rb(p,xn)⁸²Sr and ^{80,82,83,84,86}Kr(³He,xn)⁸²Sr reaction channels have been investigated using the Constant Temparature Fermi Gas Model (CTFGM), Back Shifted Fermi Gas Model (BSFGM), and Generalised Superfluid Model (GSM) models within the framework of TALYS nuclear reaction code. It has been discussed the production cross-section, reaction yields and total activation values calculated up to 60 MeV beam energy value are agreement with the available data in the literature.



Calculations

In this study, we have investigated some possible production mechanisms of ⁸²Sr by regarding ⁸²Sr/⁸²Rb generator using the TALYS nuclear reaction code. ^{85,87}Rb(p,xn)⁸²Sr and ^{80,82,83,84,86}Kr(³He,xn)⁸²Sr reaction channels have been investigated using the Constant Temparature Fermi Gas Model (CTFGM), Back Shifted Fermi Gas Model (BSFGM), and Generalised Superfluid Model (GSM) models of Level Density Model up to 60 MeV energy value within the framework of TALYS nuclear reaction code. TALYS is a simulation program used for the analysis of nuclear reaction experiments and obtaining nuclear data. This program provides information about the interaction between particles and nuclei such as protons, neutrons and ³He at energies in the energy range of 1 keV-200 MeV, helping to provide an optimization between experimental and theoretical data [15].

TALYS nuclear reaction code includes several nuclear reaction models that allow for a better understanding of nuclear reactions, which allows for a better evaluation of nuclear reactions. For example, Fermi Gas Model (FGM) is one of the best known level density models. Since it is based on the assumption that the single particle states that make up the excited energy levels of the nucleus ara equally spaced, it is a successful model at low energy levels but fails at high energy levels. In the CTFGM, the excitation energy was examined in two ways. In the low energy region (from 0 MeV up to matching energy E_M), the law of Constant Temperature was applied and in the high energy region, Fermi Gas law was applied. The constant temperature part of the total level density model is given in the equation below. The nuclear temperature T and E_0 are parameters that serve to adjust the formula to the experimental discrete levels [16].

$$\rho_T^{tot} = \frac{dN(E_x)}{dE_x} = \frac{1}{T} \exp(\frac{E_x - E_0}{T})$$

BSFGM has been developed to allow the coupling energy to be considered as a modifiable parameter at low energies. The expression for the total BFM level density is given by the following expression [17].

$$\rho^{tot}_{BFM}(\mathsf{E}_{\mathsf{x}}) = [\frac{1}{\rho^{tot}_F(E_{\mathsf{x}})} + \frac{1}{\rho_{0(t)}}]^{-1}$$

In addition, GSM is a model used to characterize phase transitions from superfluid behavior in the low energy region to the high energy region. The expression for the total GSM level density is given by the following expression [18].

$$\rho_{GSM}^{tot}(\text{Ex}) = \frac{1}{\sqrt{2\pi}\sigma} \frac{\sqrt{\pi}}{12} \frac{\exp[2\sqrt{\sigma U}]}{a^{1/4}U^{1/4}}$$

Results and Discussion

In this study, we have calculated the production cross sections, reaction yields and total activation values up to 60 MeV beam energy value for ^{85,87}Rb(p,xn)⁸²Sr and ^{80,82,83,84,86}Kr(³He,xn)⁸²Sr reaction channels via TALYS 1.9 code. The obtained production cross-section calculations are shown in Figures 2-7.

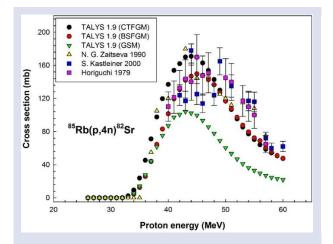


Figure 2. Cross-section for the ⁸⁵Rb(p,4n)⁸²Sr nuclear reaction.

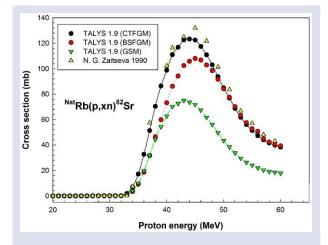
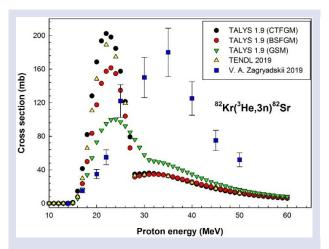
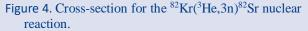


Figure 3. Cross-section for the ^{Nat}Rb(p,xn)⁸²Sr nuclear reaction.

In Figures 2 and 3, comparisons of ⁸⁵Rb(p,4n)⁸²Sr and ^{Nat}Rb(p,xn)⁸²Sr reactions cross section calculations with avaible data in the literature has been given in Ref. [9,19,20]. As seen in Figure 2 and 3, the calculated crosssection values up to energy values of approximately 32 MeV with the considered three TALYS models are around zero. Considering both reactions, the results of GSM model are not so compatible with the experimental data. GSM model gives low cross-section values. The other two models were generally found to be more compatible with the available data, especially in the high energy region. The best level density model for ⁸²Sr production by both reaction channels has been determined as CTFGM. According to the best model, maximum cross-section for ⁸⁵Rb(p,4n)⁸²Sr and ^{Nat}Rb(p,xn)⁸²Sr has been calculated as 170.982 mb at 44 MeV and 123 mb at 42 MeV, respectively. Considering the margins of error of the studies in the literature used in the comparison (margins of error are approximately 10-20%), it seens that the values obtained are acceptable.

In Figures 4-7, the production cross-section of ^{82,83,84,Nat}Kr(³He,xn)⁸²Sr reactions are presented. As can be seen in figure 4, significant peak values in the energy range of 18-30 MeV were obtained for the ⁸²Kr(³He,3n)⁸²Sr reaction channel and they were seen that CTFGM was the model that best fitted the available data. Maximum crosssection value for this reaction channel has been calculated as 202.393 mb at 22 MeV. Figure 5 and 6 show the crosssection values for the ^{83,84}Kr(³He,xn)⁸²Sr reaction channels. As can be seen, the data in the low energy region were not obtained, the cross-section values showed a significant peak in the range of 40-60 MeV and the BSFGM model is the most compatible model with the available experimental data. In addition they were observed that the maximum cross-section value for these reaction channels were obtained from CTFGM, that GSM was not compatible with the available data and low cross-section values were obtained. Maximum cross-section value for this reaction channel has been calculated as 22.637 mb and 17.019 mb at 44 MeV and 58 MeV, respectively. The figure 7 was indicated the BSFGM for ^{Nat}Kr(³He,xn)⁸²Sr reaction channel more consistant with the available data although the best cross-section values are obtained from CTFGM that indicated. The obtained data has been compared with the accessible data in the literature, and it was seen that the results are found acceptable when the margins of error in the studies has been taken into account (margins of error are approximately 13-26%) [12,13].





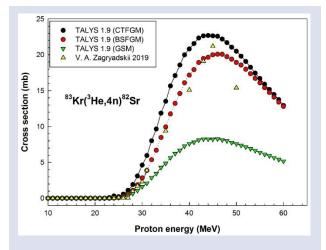


Figure 5. Cross-section for the ⁸³Kr(³He,4n)⁸²Sr nuclear reaction.

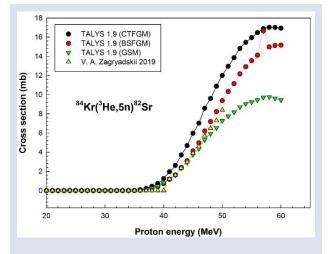
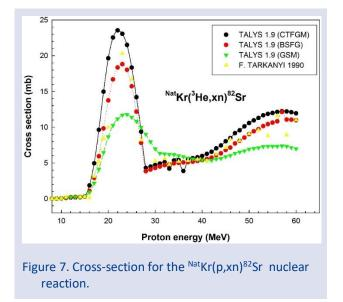


Figure 6. Cross-section for the ⁸⁴Kr(³He,5n)⁸²Sr nuclear reaction.



Another important part of radioisotope production is reaction yield. Reaction yield allows us to obtain information about the different possible radioisotope production values of nuclear reactions. In this study, we have calculated reaction yield of 80,82 Kr(3 He,xn) 82 Sr reactions for 5 mA. As can be clearly seen in Figure 8, 80,82 Kr(3 He,xn) 82 Sr reaction yields are 0.01248 and 0.2160 GBq/mAh, respectively.

In addition, total activation values has been calculated as seen in Figures 9 and 10. Maximum total activaties values for ⁸⁰Kr(³He,n)⁸²Sr and ⁸²Kr(³He,3n)⁸²Sr reactions are 1.4782 and 25.5668 GBq, respectively. As seen in Figures 9 and 10, total activities are constant up to after cutting of the irradiation.

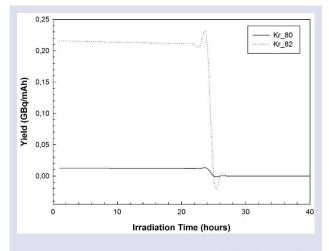
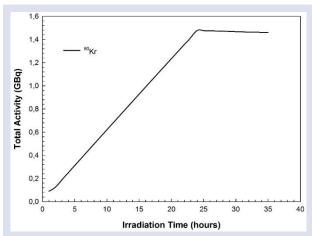



Figure 8. Reaction yields of ^{80,82}Kr(³He,xn)⁸²Sr reactions.





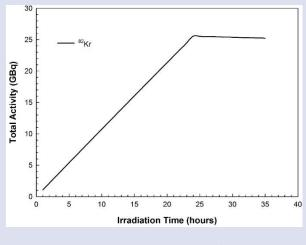


Figure 10. Total activity of ⁸²Kr(³He,3n)⁸²Sr nuclear reaction.

Conclusion

The aim of this study was to examine the production cross sections of the 82Sr radioisotope used in nuclear medicine at low energy levels [0-60 MeV]. In this context, some possible production mechanisms of ^{85,87}Rb(p,xn)8²Sr and ^{80,82,83,84,86}Kr(³He,xn)⁸²Sr reaction channels have been investigated within the framework of TALYS nuclear reaction code. As a result of this study, it has been seen that the GSM calsulations were inconsistent with the existing data and low cross-section values were obtained. CTFGM and BSFGM calsulations generally yielded results consistent with the available data. But the maximum production cross-section values were obtained from CTFGM. Best production cross-section for ⁸²Sr/⁸²Rb generator were 170.982 mb for ⁸⁵Rb(p,4n)⁸²Sr reaction and 202.393 mb for ⁸²Kr(³He,3n)⁸²Sr reaction at 44 MeV and 22 MeV, respectively. In addition, maximum reaction yield values for 5 mA current have been calculated as 0.01248 and 0.2160 GBg/mAh for ⁸⁰Kr(³He,n)⁸²Sr reaction and ⁸²Kr(³He,3n)⁸²Sr reaction, respectively.

The total activation values have been calculated as 1.4782 and 25.5668 GBq, respectively. Considering the margins of error in existing experimental studies and the inadequacy of specific experimental studies in this field, the comparison of the obtained results is open to discussion.

Conflicts of interest

There are no conflicts of interest in this work.

References

- [1] Gündoğdu E.A., Özgenç E., Ekinci M., Nükleer Tıpta Görüntüleme ve Tedavide Kullanılan Radyofarmasötikler, J Lit Pharm., 7 (1) (2018) 24-34.
- [2] Azaam A., Excitation functions for proton-induced reactions on Te and ^{nat}Ti targets: Measurements and model calculations special relevant to the ¹²⁸Te(p,n)¹²⁸I reaction, *Nuclear Physics A.*, 121790 (2020) 999.
- [3] ⁸²Sr Decay scheme, NOS. Available at: https://www.google.com/search?q=sr82+decay+scheme &rlz. Retrieved October 4, 2022.
- [4] Aardenah K., van der Walt T.N., Davids C., Radiochemical separation of ⁸²Sr and preparation of sterile ⁸²Sr/⁸²Rb generator columm, *J. Radional Nucl. Chem.*, 270 (2006) 385-390.
- [5] Hoffman I., Medical isotope production, research reactors and their contribution to the global xenon background, *Journal of Radioanalytical and Nuclear Chemistry*, 318 (2018) 165-173.
- [6] Phillips D.R., Peterson E.J., Production of strontium-82 for the Cardiogen PET generator: a project of the Department of Energy Virtual Isotope Center, *Radiochim. Acta.*, 88 (2000) 149-155.
- [7] Horiguchi T., Nome H., Yoshizawa Y., Excitation functions of proton-induced nuclear reaction on 85^{Rb}, J. Appl. Rad. Isot., 36 (1980) 141-151.
- [8] Vereshchagin Yu.I., Zagryadskiy V.A., Prusakov V.N., Cyclotron ⁸²Sr production for medical applications, *Nuclear Instruments and Methods to Physics Research A.*, 334 (1993) 246-248.
- [9] Kastleiner S., Qaim S.M., Nortier F., Excitation functions of ⁸⁵Rb(p,xn)^{85m,g,83,82,81}Sr reactions up to 100 MeV integral test of cross section data, comparison of production routes of ⁸³Sr and thick target yield of ⁸²Sr, *Applied Radiation and Isotopes*, 56 (2002) 685–695.
- [10] Buthelezi E.Z., Nortier F.M., Schroeder I.W., Excitation functions fort the production of ⁸²Sr by proton bombardment of ^{nat}Rb at energies up to 100 MeV, *Applied Radiation and Isotopes*, 64 (2006) 915-924.
- [11] Deptula C., et al., Excitation functions and yields for medically important generators ⁸²Sr-⁸²Rb, ¹²⁵Xe-¹²³I and ²⁰¹Bi-²⁰⁰Tl obtained with 100 MeV protons, *Nukleonika*, 35 (1-3) (1990) 3-22.
- [12] Zagryadskii V.A., Latushkin S.T., Measurement of ^{82,83,84}Kr(³He,xn)⁸²Sr cross sections in kurchatov institute U-150 Cyclotron, Atomic Energy, 126 (2019) 5.
- [13] Tarkanyi F., Hermanne A., Activation cross section data of deutron induced nuclear reactions on rubidium up to 50 MeV, *Eur. Phys. J. A.*, (2021) 57-21.

- The total activation values have been calculated as [14] Zagryadskii V.A., Latushkin S.T., Experimental determination of 80,82,83 Kr(α,xn) 82 Sr cross sections for reaction threshold to 60 MeV α -particles, *Atomic Energy*, 110 (2011) 2.
 - [15] Koning A., Hilare S., Goriely S., TALYS user manuel, 2015.
 - [16] Ignatyuk A.V., Istekov K.K., The role of collective effects in the systematics of nuclear level nensities, *Yad. Fiz.*,29(4) (1979) 875-883.
 - [17] Baba H., Nucl. Phys. A., A shell-model nuclear level density, 159(2) (1970) 625641.
 - [18] Ignatyuk A.V., Smirenkin G.N., Tishin A.S., Phenomenological description of energy dependence of the level density parameter, Sov. J. Nucl. Phys., 21 (1975) 255.
 - [19] Horiguchi T., Noma H., Yoshizawa Y., Excitation functions of proton induced nuclear reactions on ⁸⁵Rb, International J. of Appl. rad. and Isotopes, 31 (1979) 141-151.
 - [20] Zeitseva N.G., et al., Cross section for the 100 MeV proton induced nuclearreactions and yields of some radionuclides used in nuclear medicine, *Radiochimica Acta.*, 54 (1991) 57-72.